# Factsheet 29 October 2024

#### **Wolftank Group AG**

Avg. consensus price target EUR 19.00 Up-/Downside 108.3% BUY Consensus rating





1/21		OLU	250	00	045
KEY	MEA	SUI	₹ES	20	24E

Revenue growth yoy **EBITDA-Margin EPS** PE-Ratio 2025E 33.3% 8.5% 0.13 25.1x

## **COMPANY DESCRIPTION**

Wolftank Group is a leading technology partner in environmental protection services such as tank and soil remediation. Wolftank also plans and builds refueling stations for LNG and hydrogen, which is likely to be the major growth driver in the years to come. The group supports its customers in implementing their projects in an efficient and sustainable way. In short: Wolftank develops and implements tomorrow's technologies to decarbonize transport and build the infrastructure for zero-emission mobility. With this, the company actively contributes to the implementation of the global climate targets. Wolftank is organized in four business units, Hydrogen, LNG, Environmental Services and Industrial Coating and is active on a global scale, with a dominant footprint on the European market.

## **COMPANY DETAILS**

Wolftank Group AG Company name: Address: Grabenweg 58 ZIP, city: 6020 Innsbruck

Country: **Austria** 

Phone: Tel: +43 512 345726 Fax: Fax: +43 512 345726 89 E-mail: info@wolftankgroup.com Web: www.wolftankgroup.com

Company seat: Innsbruck

Registered court: Landesgericht Innsbruck

FN 306731a Register number: VAT-ID number: ATU63994547

## **MANAGEMENT**



Dr. Peter Werth CEO Since 2014



Simon Reckla **Group Executive Board Member** Since 2023



## **SHARE PERFORMANCE**

## 21,00 17,00 15,00 13,00 11,00 9.00 7.00 Okt 21 Jan 22 Apr 22 Jul 22 Okt 22 Jan 23 Apr 23 Jul 23 Okt 23 Jan 24 Apr 24 Jul 24 Okt 24 - Wolftank Group AG - ATX

## **SHARE DATA**

ISIN: AT0000A25NJ6 WKN: A2PBHR Share type Ordinary shares **Bloomberg Code** WAH:GR Home exchange Vienna Index m:access Number of shares 5.28m Previous close **EUR 9.60** 52 week high 13.10 52 week low 9.00 30 days avg. trading volume 2,298 Market capitalization EUR 50.7m Sector Renewables

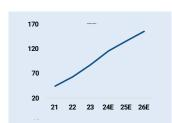
## **EQUITY STORY - WHY TO INVEST**

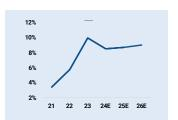
- Wolftank benefits from its strong positioning in highly fragmented niche markets. A regulatory environment as well as required certifications create high barriers to entry, protecting an otherwise low capital-intensive industry from emerging competition. Wolftank differentiates by having a sophisticated track record - a priceless asset as failure to perform often can lead to disproportionate reputational damages and ultimately costs. On top, scale advantages allow for technological leadership (e.g. in house epoxy resin development / tank repair automation via robotic) or the ability to operate own training facilities for a still labor-intensive task.
- The beauty of the equity story is however massive structural growth and pent-up demand driven by increasing environmental awareness and secular growth drivers due to the commissioning of new LNG and hydrogen petrol stations in Europe, which alone will grow somewhat between 35-100% p.a. (CAGR 22-28E), according to varying market reports. To capture the growth from a different angle, Wolftank currently has customers' orders and enquires at hand which are more than twice its annual turnover. A game changing JV with Kuwait Petroleum, Italia as well as a spree of other prestigious names in the field of hydrogen and LNG further sets the stage for double digit top- and bottom-line growth in the years to come.

## **GEOGRAPHIC FOOTPRINT SEGMENTS** Asia Industrial The Americas Coating 17% Hydrogen & Renewable Energies Environmental Europe Services 59% 98%

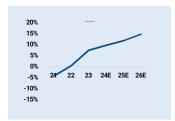
P&L data	2020	2021	2022	2023	2024E	2025E	2026E
Sales	35.0	44.6	62.7	86.8	115.7	135.4	155.7
Sales growth in %	-32.4%	27.4%	40.6%	38.3%	33.3%	17.0%	15.0%
EBITDA	0.3	1.5	3.6	8.6	9.8	11.8	14.0
EBITDA margin in %	0.8%	3.4%	5.7%	9.9%	8.5%	8.7%	9.0%
EBIT	-1.8	-1.3	0.0	3.9	6.1	8.5	10.5
EBIT margin in %	-5.1%	-3.0%	0.1%	4.5%	5.3%	6.2%	6.8%
Earnings per share	-0.61	-0.67	-0.43	-0.65	0.13	0.38	0.77
Dividend per share	0.00	0.00	0.00	0.00	0.00	0.00	0.00

Sales **EBITDA** margin **EPS ROCE** 









B/S and valuation	2020	2021	2022	2023	2024E	2025E	2026E
Net debt	12.8	11.4	4.9	15.6	9.2	6.4	6.8
Net debt / EBITDA	45.4x	7.6x	1.4x	1.8x	0.9x	0.5x	0.5x
ROCE	-7.2%	-3.7%	0.1%	5.6%	7.9%	11.7%	14.6%
Dividend yield	0.0%	0.0%	0.0%	0.0%	0.0%	0.0%	0.0%
P/B ratio	1.60	3.17	4.07	3.47	4.55	5.51	6.79
FCF yield	-0.2%	11.5%	0.7%	14.9%	10.2%	10.4%	5.2%
EV/EBIT	-35.3x	-46.3x	1,167.0x	16.9x	9.9x	6.8x	5.5x
P/E ratio	-15.6x	-14.2x	-22.5x	-14.8x	74.8x	25.1x	12.5x

SHAREHOLDERS		PRODUCTS & SERVICES
Management	15.2%	
MuM Beteiligung / GCI	7.2%	
Paladin Asset Management	9.1%	
Eiffel Investment Gruppe	6.5%	
Baywobau	6.3%	
Dr. A. v. Aufschnaiter	5.6%	es the NEW WAY
Free Float	50.1%	

## FINANCIAL CALENDAR

25. Sep. 2024 Half Year Results 2024

**INVESTOR RELATIONS CONTACT** Dr. Peter Werth **Investor Relations** Tel: +43 512 345726 Fax: +43 512 345726 89 investor-relations@wolftankgroup.com